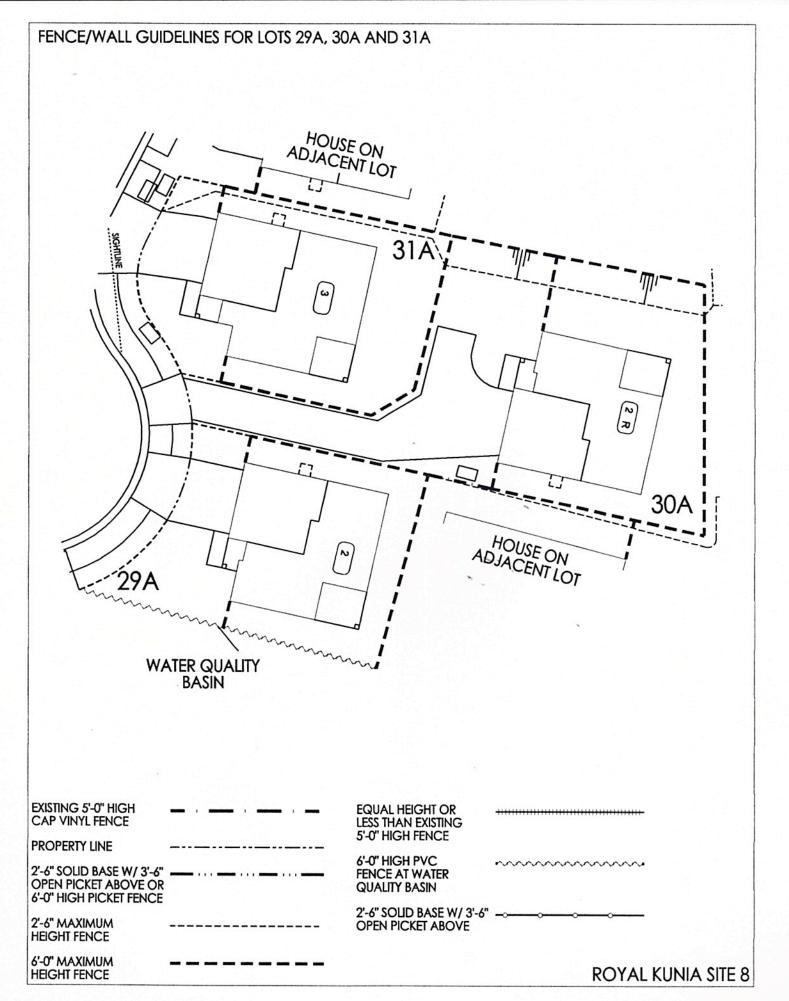
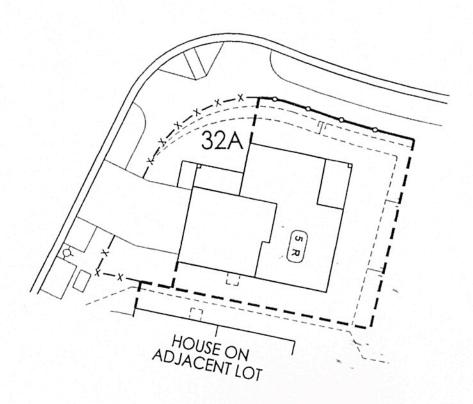


2'-6" SOLID BASE W/ 3'-6" OPEN PICKET ABOVE	<del>-</del>
EQUAL HEIGHT OR LESS THAN EXISTING 5'-0" HIGH FENCE	***************************************
6'-0" HIGH PVC FENCE AT WATER QUALITY BASIN	······
EXISTING 5'-0" HIGH CAP VINYL FENCE	
PROPERTY LINE	
2'-6" SOLID BASE W/ 3'-6" OPEN PICKET ABOVE OR 6'-0" HIGH PICKET FENCE	
2'-6" MAXIMUM HEIGHT FENCE	
6'-0" MAXIMUM HEIGHT FENCE	





-x-x-x-x-x-x-

PRC	J٢	t	:K	IΥ	ш	٧Ł

6'-0" MAX. HT. FENCE

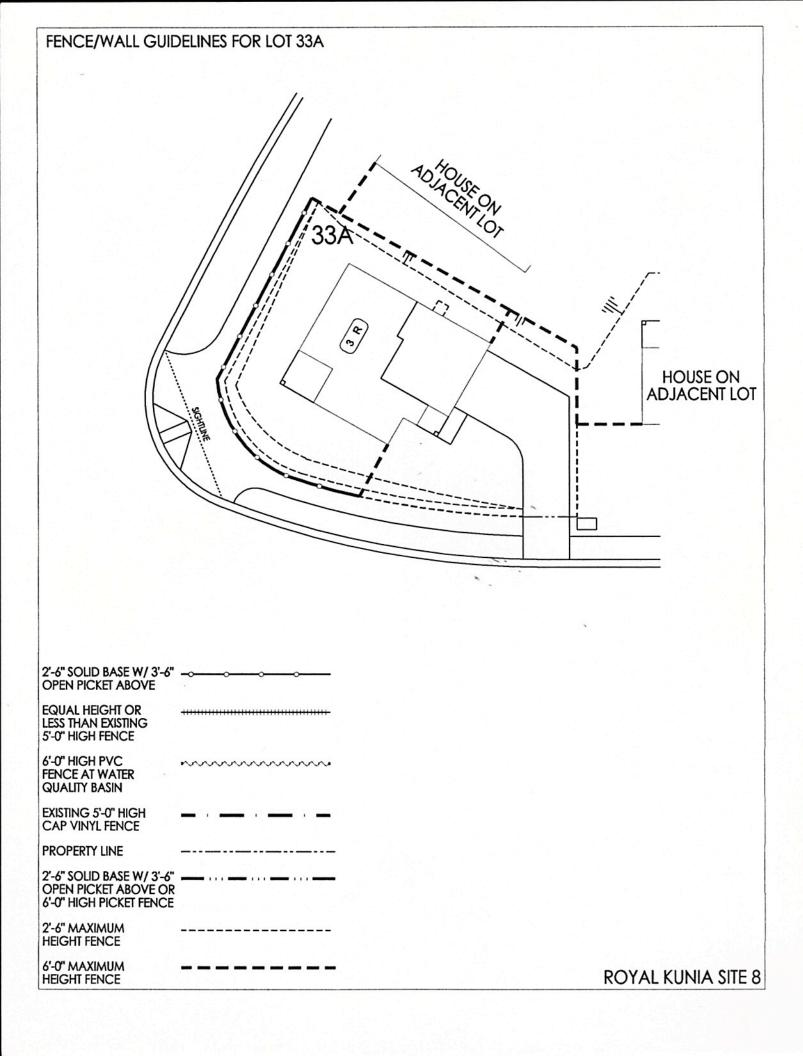
2'-6" MAX. HT. FENCE IF GRADE CONDITIONS ALLOW RETAINING WALL, REFER TO SEC. 3, PARA. 2 OF FENCE & WALL GUIDELINES

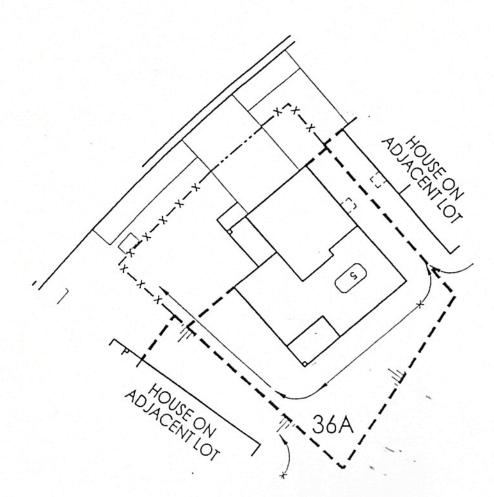
2'-6" SOLID BASE W/ 3'-6" OPEN PICKET ABOVE IF GRADE CONDITIONS ALLOW RETAINING WALL, REFER TO SEC. 3, PARA. 3C OF FENCE & WALL GUIDELINES EXISTING 5'-0" HIGH CAP VINYL FENCE

EQUAL HEIGHT OR LESS THAN EXISTING 5'-0' HIGH FENCE

2'-6" SOLID BASE W/ 3'-6" OPEN PICKET ABOVE OR 6'-0" HIGH PICKET FENCE

6'-0" HIGH PVC FENCE AT WATER QUALITY BASIN





-x-x-x-x-x-x-

PROPERTY LINE

6'-0" MAX. HT. FENCE

2'-6" MAX. HT. FENCE IF GRADE CONDITIONS ALLOW RETAINING WALL, REFER TO SEC. 3, PARA. 2 OF FENCE & WALL GUIDELINES

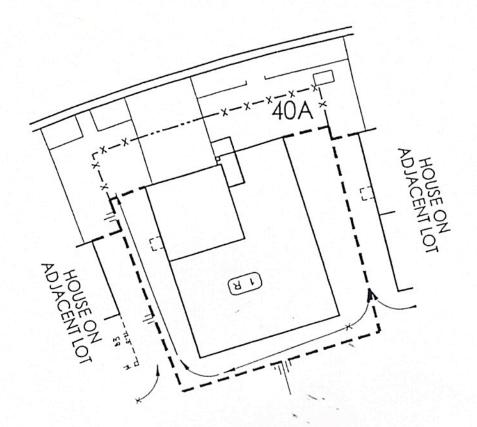
2'-6" SOLID BASE W/ 3'-6"
OPEN PICKET ABOVE
IF GRADE CONDITIONS
ALLOW RETAINING WALL,
REFER TO SEC. 3, PARA. 3C OF
FENCE & WALL GUIDELINES

EXISTING 5'-0" HIGH CAP VINYL FENCE

EQUAL HEIGHT OR LESS THAN EXISTING 5'-0" HIGH FENCE

2'-6" SOLID BASE W/ 3'-6" OPEN PICKET ABOVE OR 6'-0" HIGH PICKET FENCE

6'-0" HIGH PVC FENCE AT WATER QUALITY BASIN



PROPERTY LINE

6'-0" MAX. HT. FENCE

2'-6" MAX. HT. FENCE IF GRADE CONDITIONS ALLOW RETAINING WALL, REFER TO SEC. 3, PARA. 2 OF FENCE & WALL GUIDELINES

-x-x-x-x-x-x-

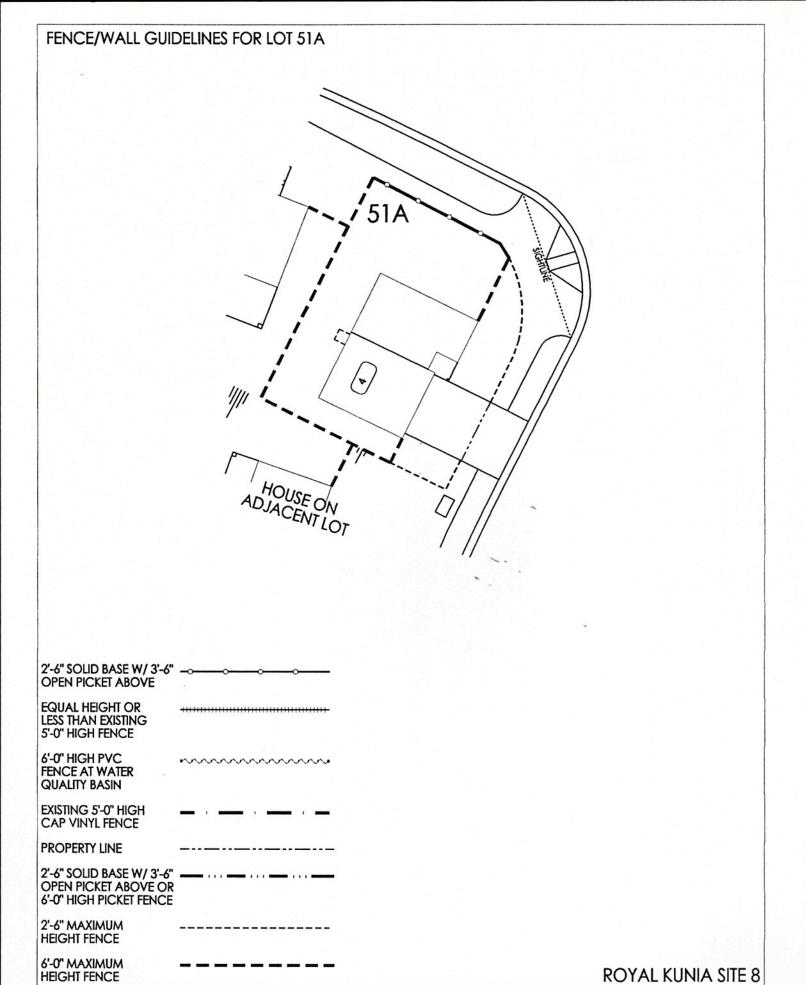
2'-6" SOLID BASE W/ 3'-6"
OPEN PICKET ABOVE
IF GRADE CONDITIONS
ALLOW RETAINING WALL,
REFER TO SEC. 3, PARA. 3C OF
FENCE & WALL GUIDELINES

EXISTING 5'-0" HIGH CAP VINYL FENCE

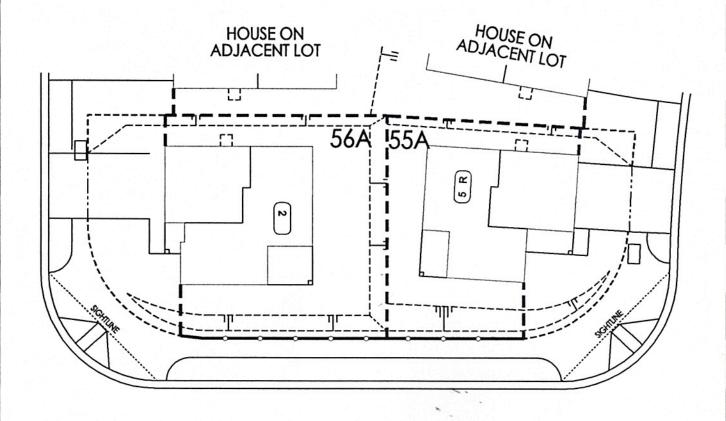
EQUAL HEIGHT OR LESS THAN EXISTING 5'-0" HIGH FENCE

2'-6" SOLID BASE W/ 3'-6" OPEN PICKET ABOVE OR 6'-0" HIGH PICKET FENCE

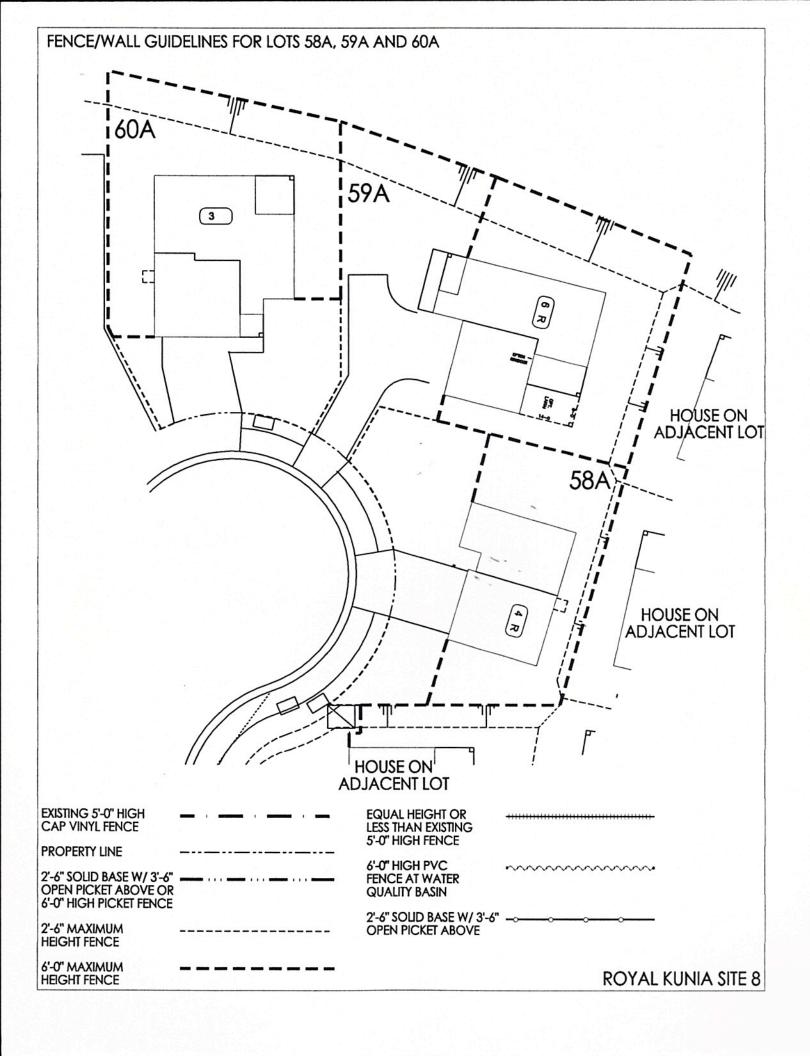
6'-0" HIGH PVC FENCE AT WATER QUALITY BASIN

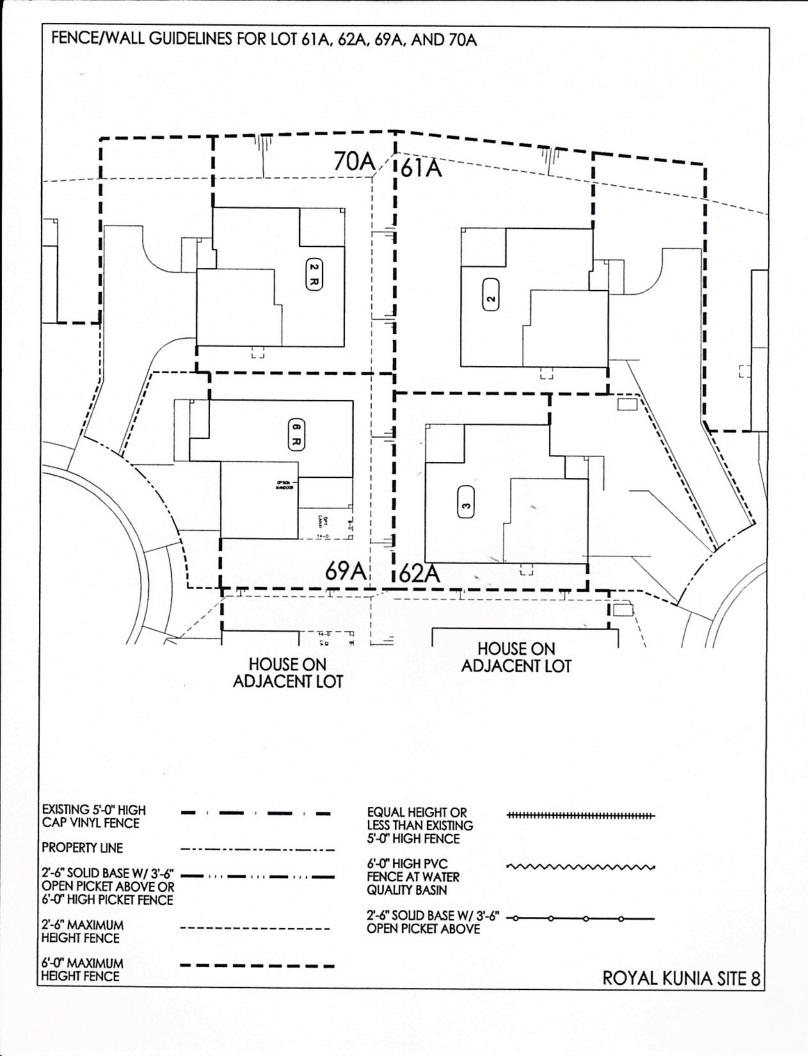




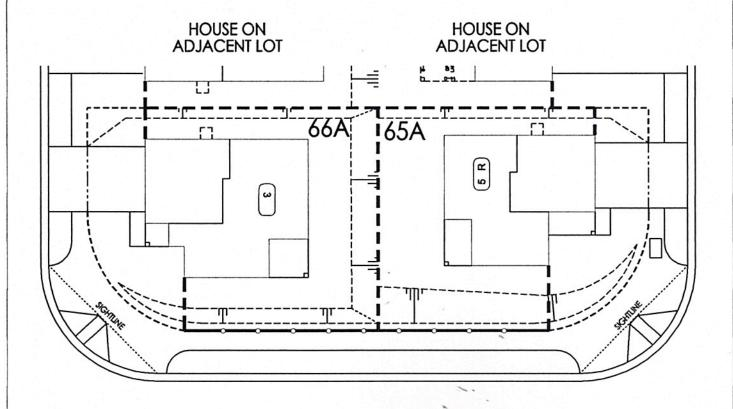


2'-6" SOLID BASE W/ 3'-6" OPEN PICKET ABOVE	
EQUAL HEIGHT OR LESS THAN EXISTING 5'-0" HIGH FENCE	***************************************
6'-0" HIGH PVC FENCE AT WATER QUALITY BASIN	······
EXISTING 5'-0" HIGH CAP VINYL FENCE	
PROPERTY LINE	
2'-6" SOLID BASE W/ 3'-6" OPEN PICKET ABOVE OR 6'-0" HIGH PICKET FENCE	
2'-6" MAXIMUM HEIGHT FENCE	
6'-0" MAXIMUM HEIGHT FENCE	

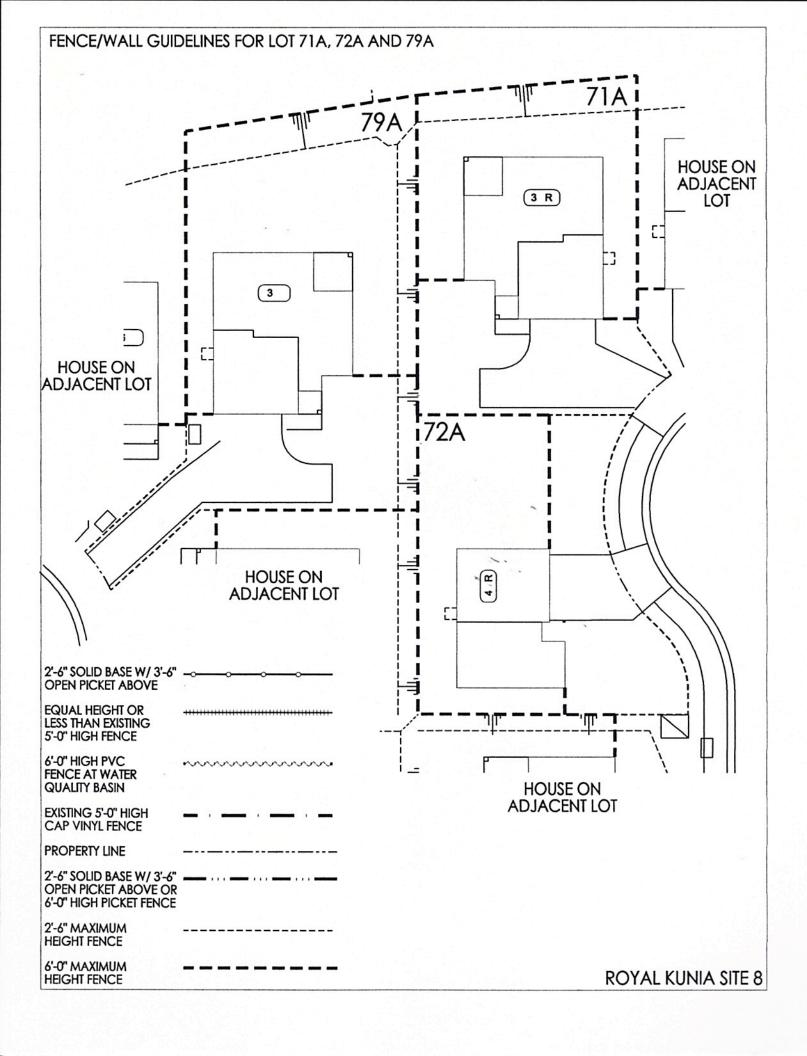




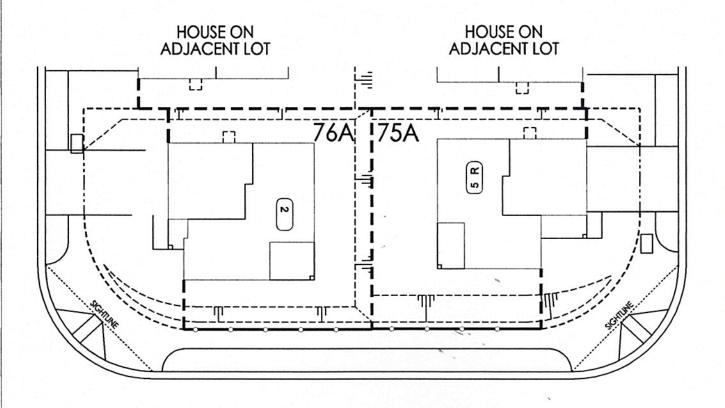




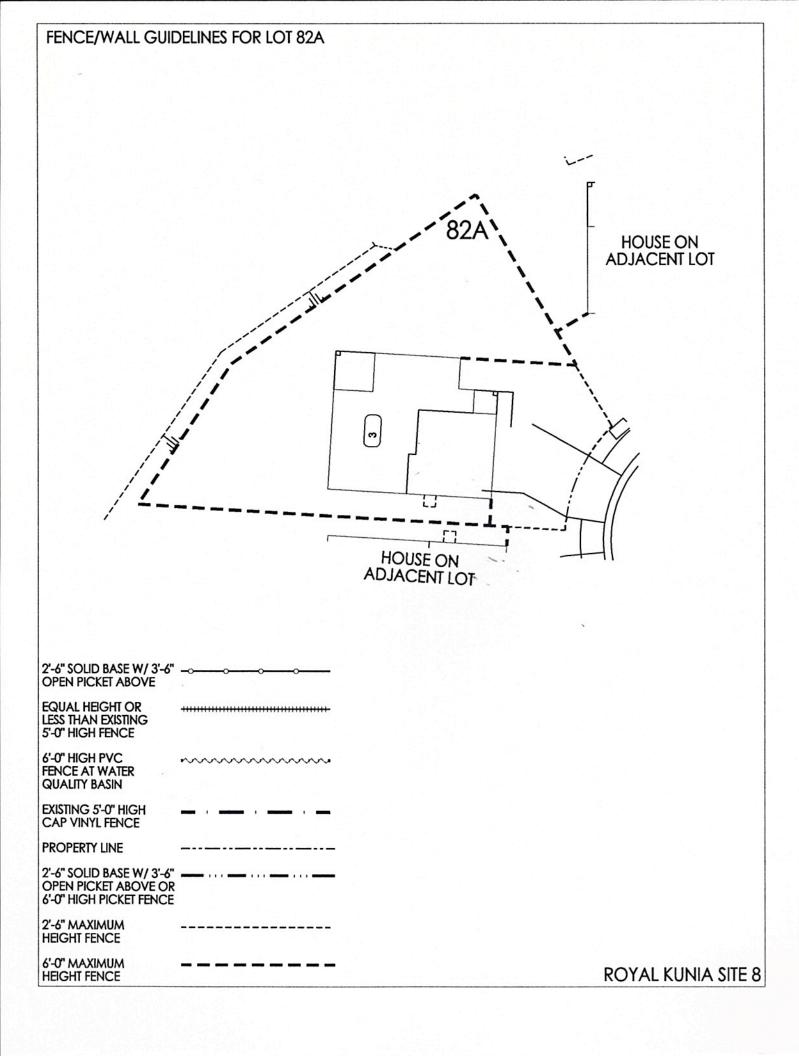
Contract Contract	OPEN PICKET ABOVE	
	EQUAL HEIGHT OR LESS THAN EXISTING 5'-0" HIGH FENCE	***************************************
CARL SALES OF THE SALES	6'-0" HIGH PVC FENCE AT WATER QUALITY BASIN	~~~~~~
	EXISTING 5'-0" HIGH CAP VINYL FENCE	
	PROPERTY LINE	
	2'-6" SOLID BASE W/ 3'-6" OPEN PICKET ABOVE OR 6'-0" HIGH PICKET FENCE	
	2'-6" MAXIMUM HEIGHT FENCE	
	6'-0" MAXIMUM HEIGHT FENCE	



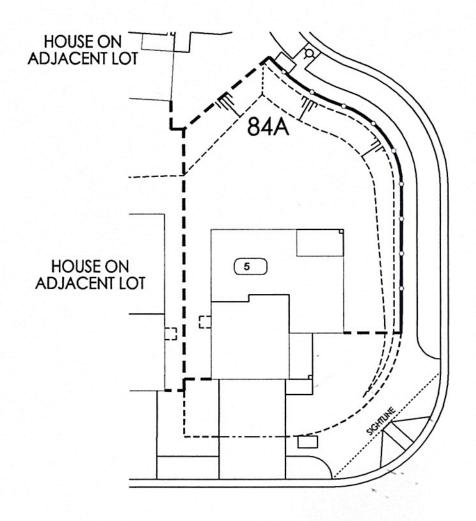




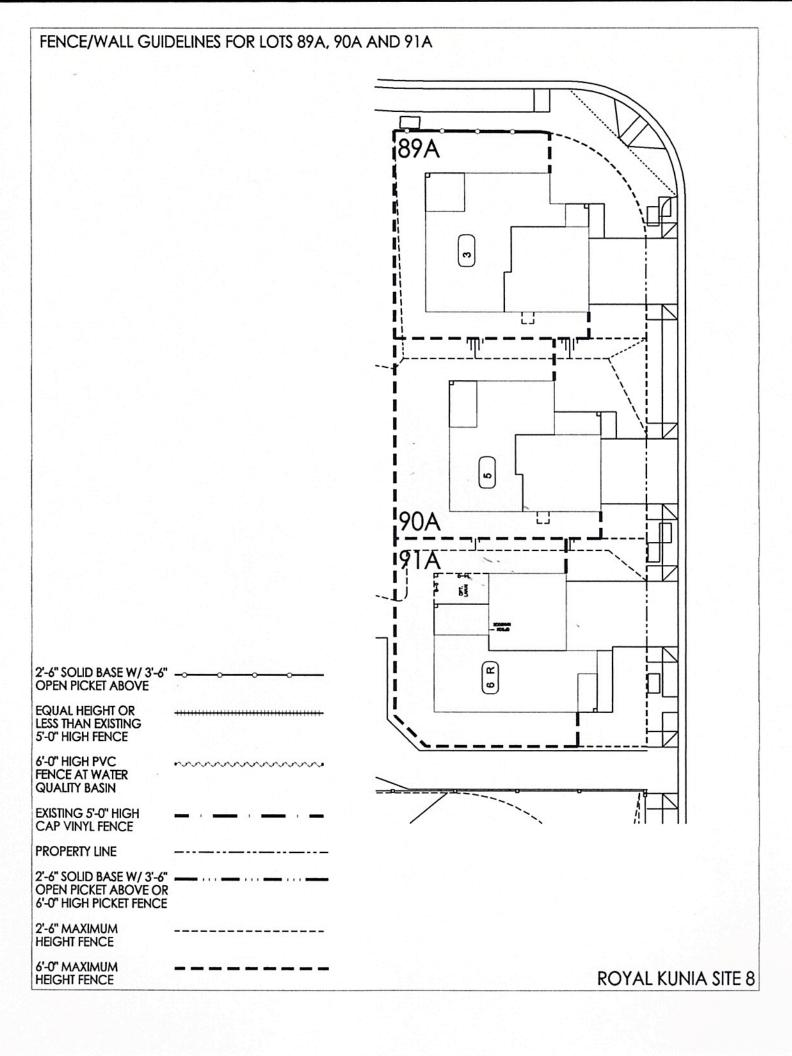
EXISTING 5'-0" HIGH CAP VINYL FENCE	EQUAL HEIGHT OR LESS THAN EXISTING 5'-0" HIGH FENCE	<del></del>
PROPERTY LINE		
2'-6" SOLID BASE W/ 3'-6" —— .	6'-0" HIGH PVC FENCE AT WATER QUALITY BASIN	***************************************
2'-6" MAXIMUMHEIGHT FENCE	2'-6" SOLID BASE W/ 3'-6" OPEN PICKET ABOVE	·
6'-0" MAXIMUM — — — — — — — — — — — — — — — — — —		ROYAL KUNIA SITE 8

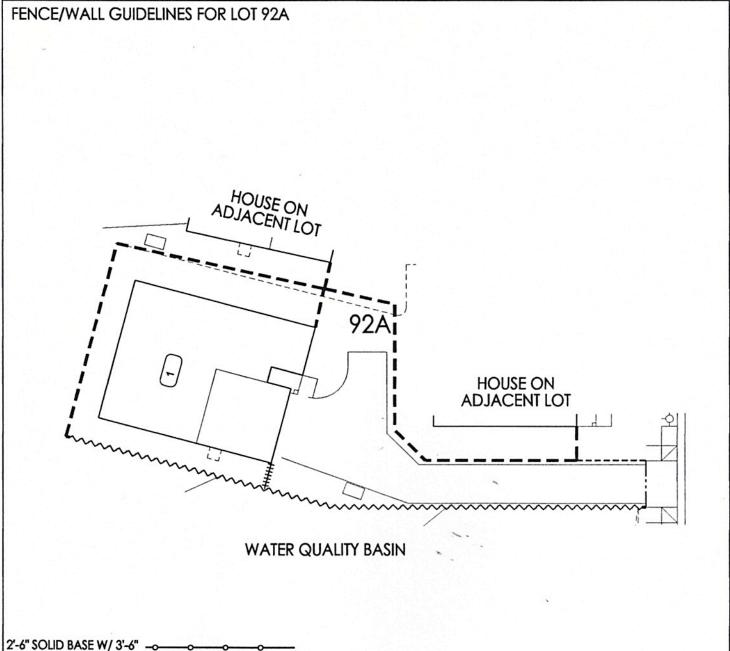


## FENCE/WALL GUIDELINES FOR LOT 84A



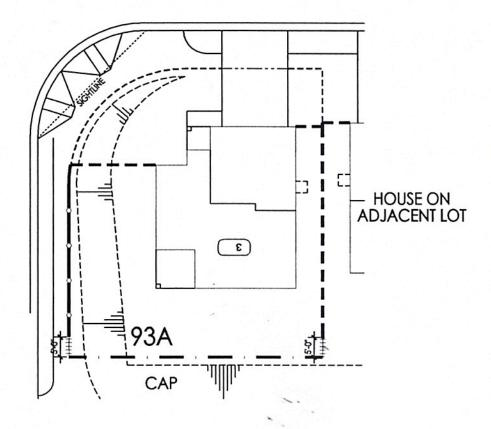
2'-6" SOLID BASE W/ 3'-6" OPEN PICKET ABOVE	· · · · · · · · · · · · · · · · · · ·
EQUAL HEIGHT OR LESS THAN EXISTING 5'-0" HIGH FENCE	***************************************
5'-0" HIGH PVC FENCE AT WATER QUALITY BASIN	···········
EXISTING 5'-0" HIGH CAP VINYL FENCE	
PROPERTY LINE	
2'-6" SOLID BASE W/ 3'-6" OPEN PICKET ABOVE OR S'-0" HIGH PICKET FENCE	
2'-6" MAXIMUM HEIGHT FENCE	
S'-O" MAXIMUM HEIGHT FENCE	





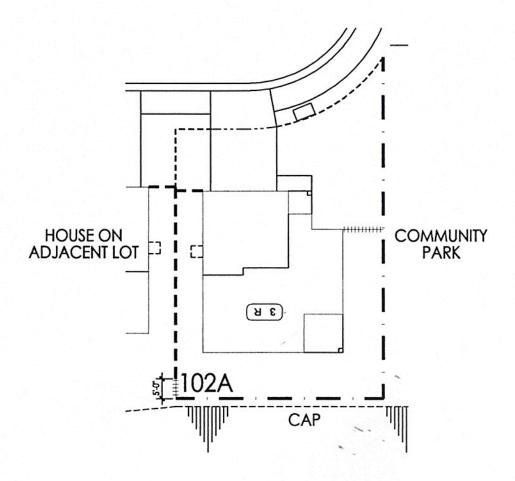
OPEN PICKET ABOVE		
EQUAL HEIGHT OR LESS THAN EXISTING 5'-0" HIGH FENCE	***************************************	
6'-0" HIGH PVC FENCE AT WATER QUALITY BASIN	~~~~~~~~~~	
EXISTING 5'-0" HIGH CAP VINYL FENCE		
PROPERTY LINE		
2'-6" SOLID BASE W/ 3'-6" OPEN PICKET ABOVE OR 6'-0" HIGH PICKET FENCE		
2'-6" MAXIMUM HEIGHT FENCE		
6'-0" MAXIMUM HEIGHT FENCE		ROYAL KUNIA SITE 8

FENCE/WALL GUIDELINES FOR LOT 93A



2'-6" SOLID BASE W/ 3'-6" OPEN PICKET ABOVE	
EQUAL HEIGHT OR LESS THAN EXISTING 5'-0" HIGH FENCE	***************************************
6'-0" HIGH PVC FENCE AT WATER QUALITY BASIN	······································
EXISTING 5'-0" HIGH CAP VINYL FENCE	
PROPERTY LINE	
2'-6" SOLID BASE W/ 3'-6" OPEN PICKET ABOVE OR 6'-0" HIGH PICKET FENCE	
2'-6" MAXIMUM HEIGHT FENCE	
6'-0" MAXIMUM HEIGHT FENCE	





2'-6" SOLID BASE W/ 3'-6" OPEN PICKET ABOVE	<del></del>
EQUAL HEIGHT OR LESS THAN EXISTING 5'-0" HIGH FENCE	***************************************
6'-0" HIGH PVC FENCE AT WATER QUALITY BASIN	······
EXISTING 5'-0" HIGH CAP VINYL FENCE	
PROPERTY LINE	
2'-6" SOLID BASE W/ 3'-6" OPEN PICKET ABOVE OR 6'-0" HIGH PICKET FENCE	
2'-6" MAXIMUM HEIGHT FENCE	
6'-0" MAXIMUM HEIGHT FENCE	

